Protocol of the intercomparison at the Belgian Institute for Space Aeronomy (IASB) in Brussels, September 6-8 2004 with the travelling standard spectroradiometer B5503 from ECUV within the project QASUME

Report prepared by Josef Schreder and Julian Gröbner

Operator: Josef Schreder

The purpose of the visit was the comparison of global solar irradiance measurements between the spectroradiometer operated by IASB (BRU) and the travel standard B5503 within the project QASUME. The measurement site is located at Brussels; Latitude 50.796 N, Longitude 4.357 E and altitude 120 m.a.s.l.

The horizon of the IASB measurement site is nearly free in direction from W to N to S. In the direction S to SW trees obscure the horizon by up to about 15°. The local environment is urban.

The Royal Meteorological Institute (RMI) participated with two Brewer spectrophotometers to this intercomparison, the single monochromator Brewer#016 (KMI), and the double monochromator Brewer #178 (RMI). The instruments RMI and KMI were distant by 100 m from B5503 which might induce some uncertainties into the comparison of the instruments.

The horizon of the RMI site is obscured in direction N to NW by 2 satellite antennas, up to 40°.

B5503 arrived at Brussels in the afternoon of September 3, 2004. The spectroradiometer was installed in a temperature stabilized room below the measurement platform of IASB. The intercomparison between B5503 and RMI and KMI lasted 2 1/2 days, from noon of September 6 to the evening of September 8.

B5503 was calibrated several times during the intercomparison period using a portable calibration system. Two lamps were used to obtain an absolute spectral calibration traceable to the primary reference held at ECUV which is traceable to PTB: T57825 (100 W) and T61251 (250 W). The responsivity of the instrument based on these calibrations varied by less than 0.5% during the intercomparison. The internal temperature of B5503 was 27.1°C and varied by less than 0.4 °C. The diffuser head was heated to a temperature of about 25±3°C.

The wavelength shifts relative to an extraterrestrial spectrum as retrieved from the SHICRivm analysis were between \pm 50pm in the spectral range 310 to 400 nm.

Protocol:

The measurement protocol was to measure one solar irradiance spectrum every 30 minutes from 290 to 400 nm, every 0.5 nm, and 3 seconds between each wavelength increment.

September 3 (247):

Arrival and setup of B5503 in the afternoon. It is left (turned on) until September 6.

September 6 (250):

Hardware failure of the temperature stabilisation of B5503 resulted in an internal temperature of 41°C during the previous two days. The problem was fixed in the morning, and temperature stabilisation is resumed at 10:00 UT.

Synchronised measurements are available from 12:00 to 18:00 UT. Weather conditions were cloudless sky during the whole day.

September 7(251):

Synchronised measurements are available from 4:00 to 18:00 UT. Weather conditions were fog in the morning until 8:30 UT, then a mix of sun and clouds until about 13:30 UT, then cirrus.

B5503 calibrated at 12:46 UT and 13:14 UT (no scans lost).

September 8 (252):

Synchronised measurements are available from 4:00 to 15:00 UT.

Weather conditions from beginning are cloudless sky in the morning with increasing cirrus clouds during the day.

B5503 calibrated at 13:12 UT and 13:45 UT (no scans lost).

Results:

52 synchronised scans are available from RMI and KMI (In the following discussion scans obviously disturbed by clouds were not taken into account).

The wavelength shifts of the submitted solar spectra of the KMI spectroradiometer retrieved through the SHICRivm analysis were stable to within 20 pm. The absolute wavelength shift relative to the extraterrestrial spectrum used by the SHICRivm software was -10 pm (see graph).

The wavelength shifts of the submitted solar spectra of the RMI spectroradiometer retrieved through the SHICRivm analysis were stable to within 20 pm. The absolute wavelength shift relative to the extraterrestrial spectrum used by the SHICRivm software varied spectrally between –40 pm to +40 pm (±0.04 nm) (see graph).

The intercomparison of the global irradiance measured by RMI and KMI relative to B5503 can be summarized as follows:

1) RMI

- Global irradiances measured by RMI were on average between 1% higher to 9% lower than those measured by B5503.
- A diurnal variation is observed on September 7 (251) and 8 (252); at 305 nm it is about 2% to 4%, while at 357 nm it is 5% (252, morning) and 8% (251, afternoon). This feature could be in part due to differences in the directional responses of RMI and B5503, since RMI does not apply a cosine correction to the measured data.

2) KMI

- Global irradiances measured by KMI were on average between 0 to 10% lower than those measured by B5503.
- The spectral ratios increase at shorter wavelengths which is due to stray light in the single monochromator Brewer (this feature has been observed with all single Brewer spectrophotometers). Based on this data set, reliable measurements down to 305 nm are possible for SZA smaller 70°.
- A diurnal variation of the ratios is observed which is dependent on wavelength. This might be partly due to stray-light (discussed before) and also to differences in the directional responses of KMI and B5503, since KMI does not apply a cosine correction to the measured data.

Conclusion:

3) RMI

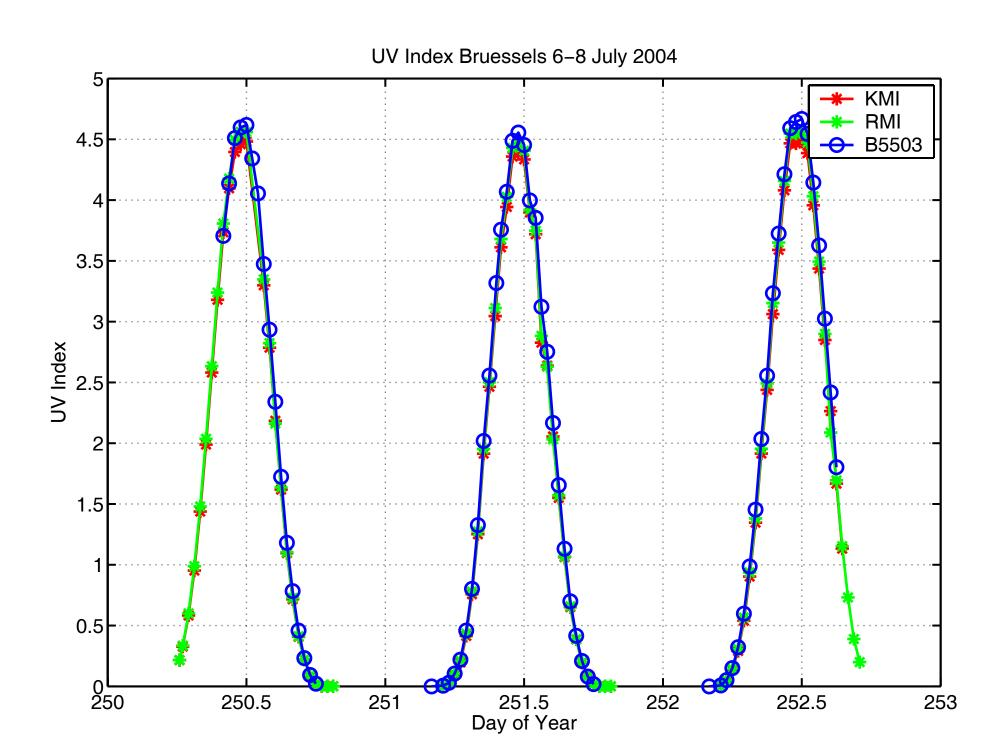
The global solar irradiance spectra measured by the RMI spectroradiometer are on average 0 to 8% lower than those measured by B5503. Diurnal variations of about 3-4% are seen at 310 nm, and about 10% at 357 nm.

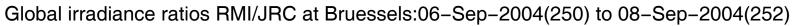
4) KMI

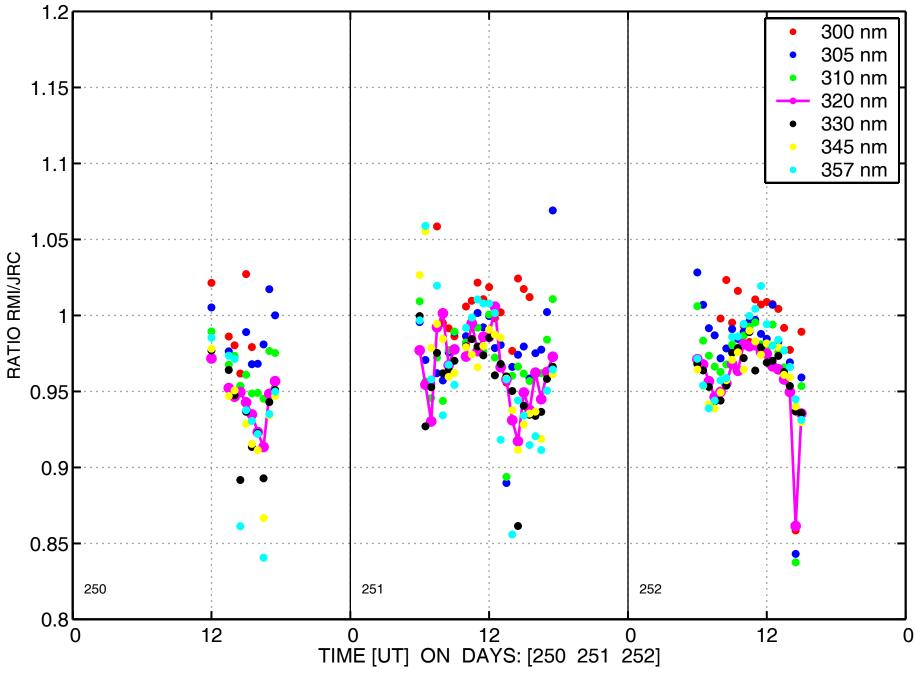
The global solar irradiance spectra measured by the KMI spectroradiometer are on average 5% lower than those measured by B5503 between 305 and 325 nm. Below 305 nm the measurements by KMI are affected by internal stray light which is dependent on the SZA. Diurnal variations of the order of 5% are observed during the measurement period.

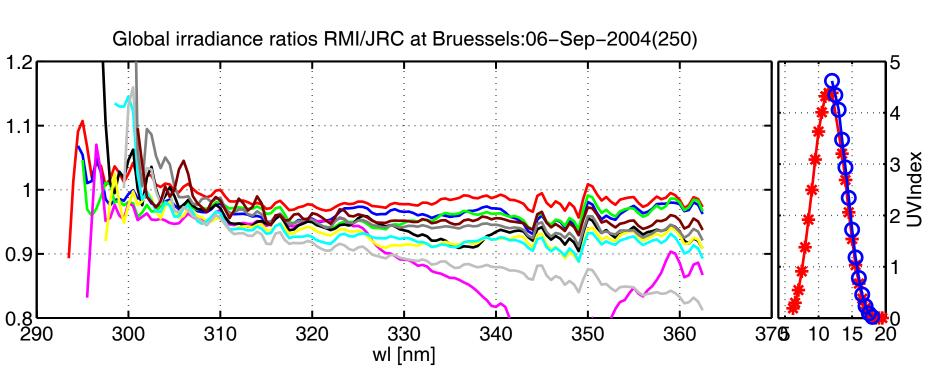
Comments from the local operator:

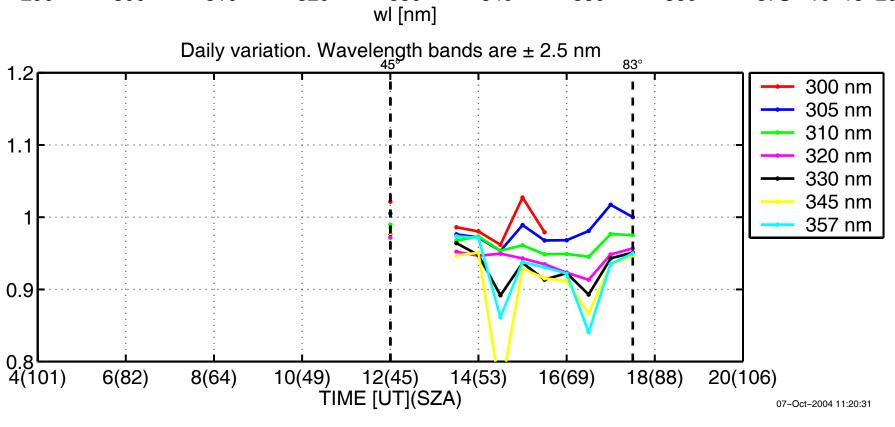
The lower solar irradiance measurements at RMI relative to the IASB site (distant by a few hundred meters) might be partly due to the horizon of the site which obstructs some of the global irradiance.

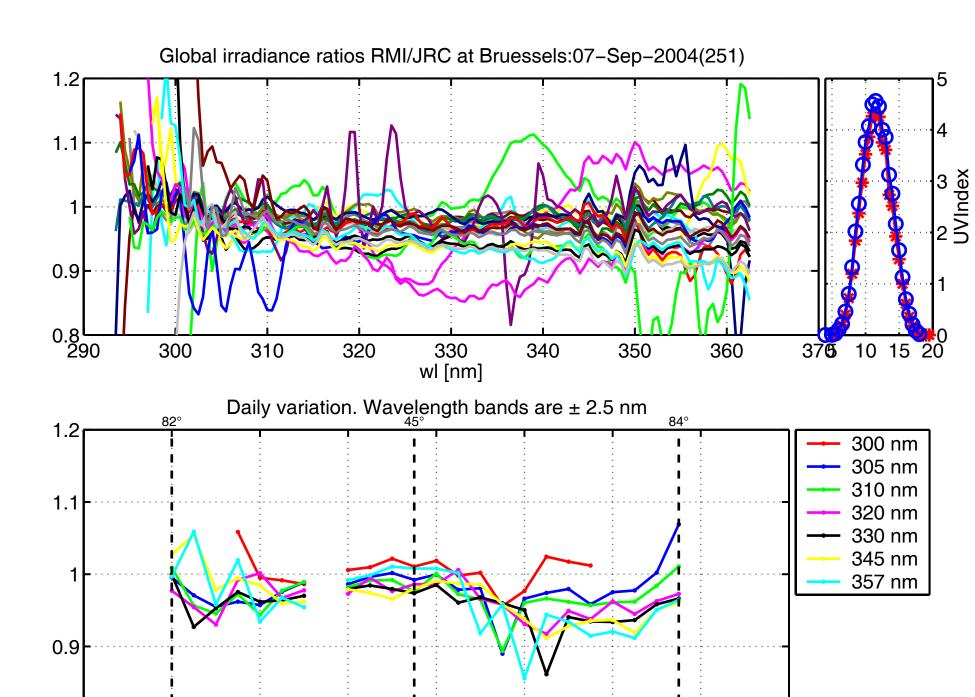












10(50)

12(45)

TIME [UT](SZA)

14(54)

16(70)

18(88)

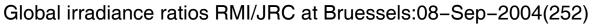
20(106)

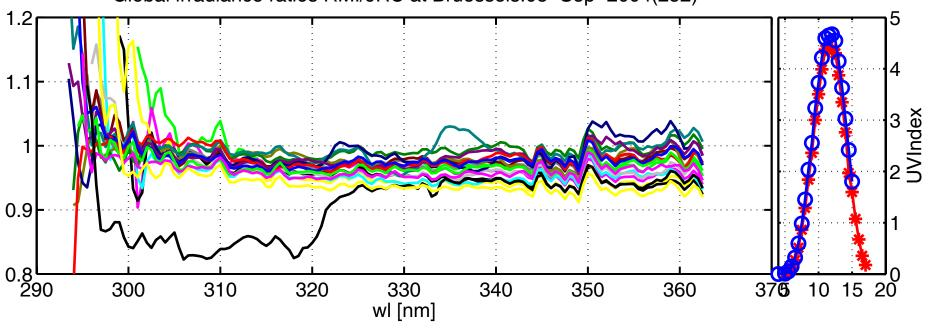
07-Oct-2004 11:20:31

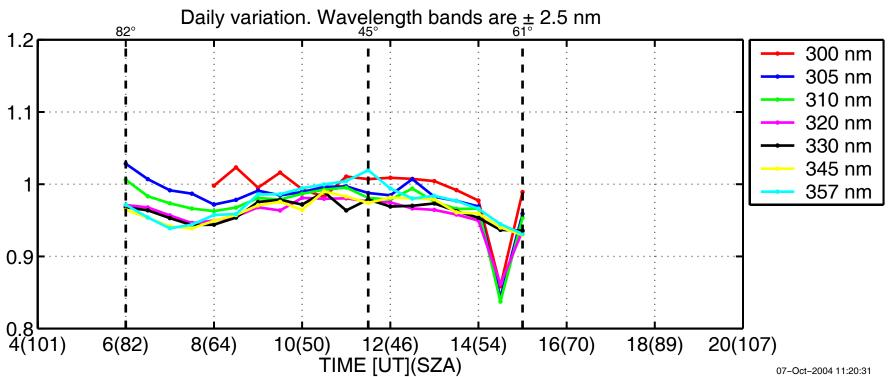
8(64)

0.8 4(101)

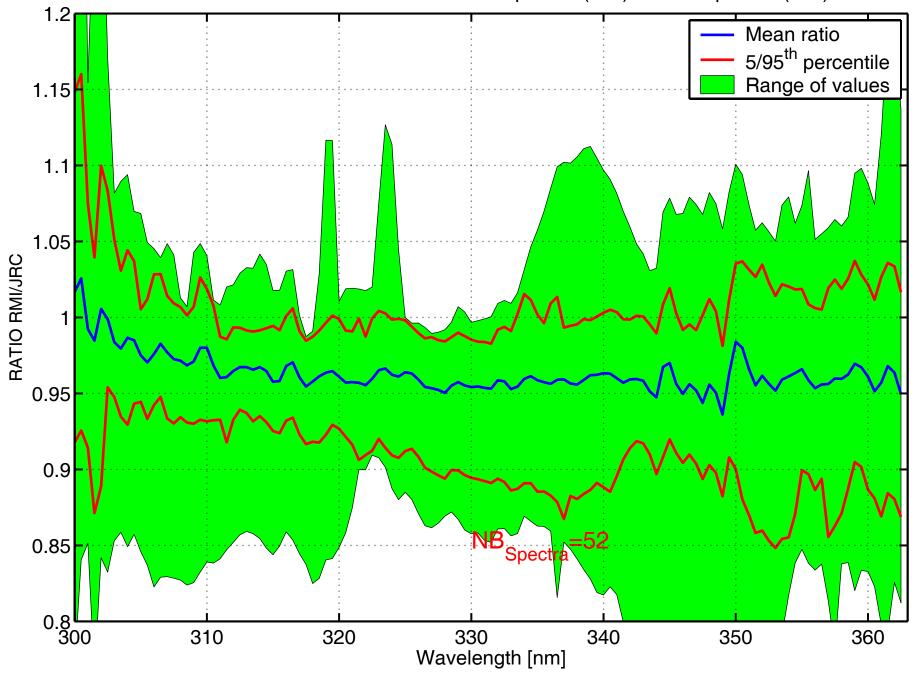
6(82)



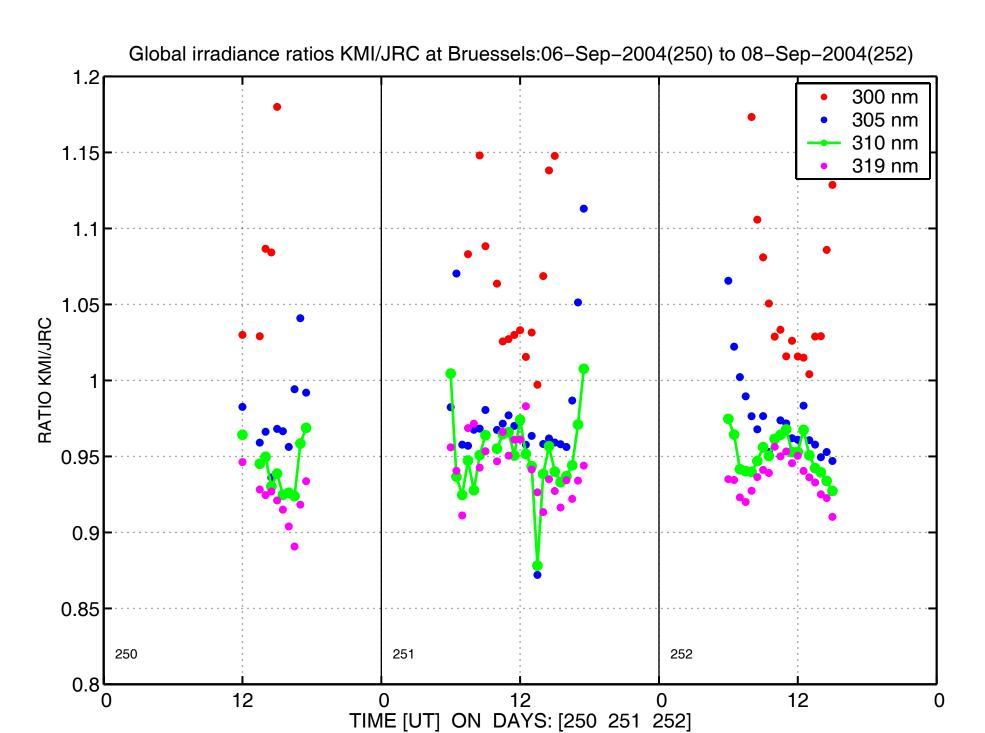


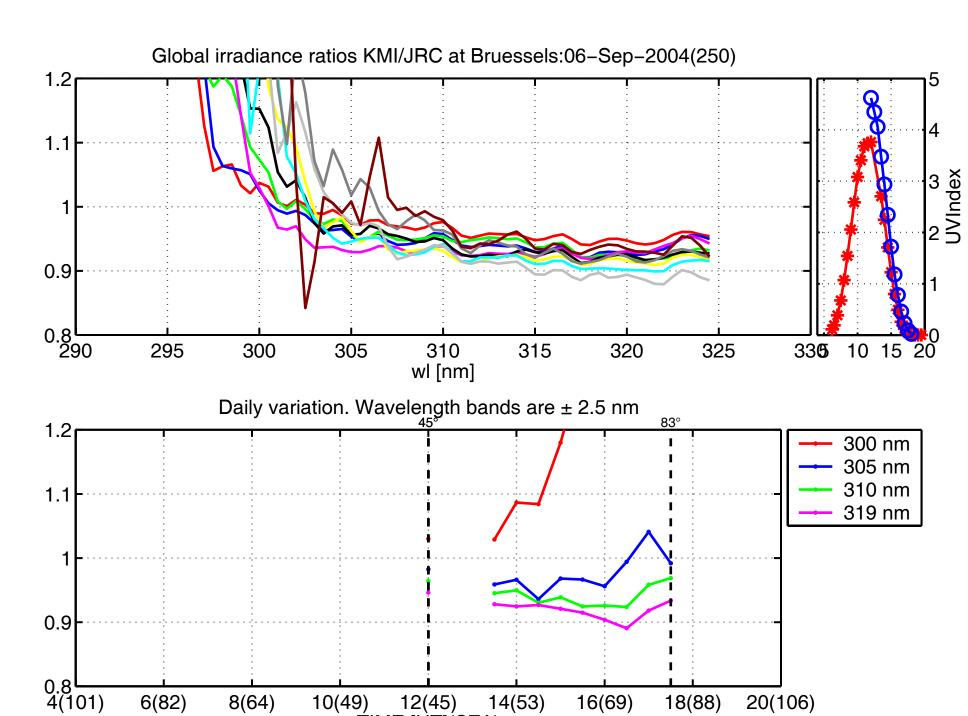


Mean ratio RMI/JRC at Bruessels:06-Sep-2004(250) to 08-Sep-2004(252)

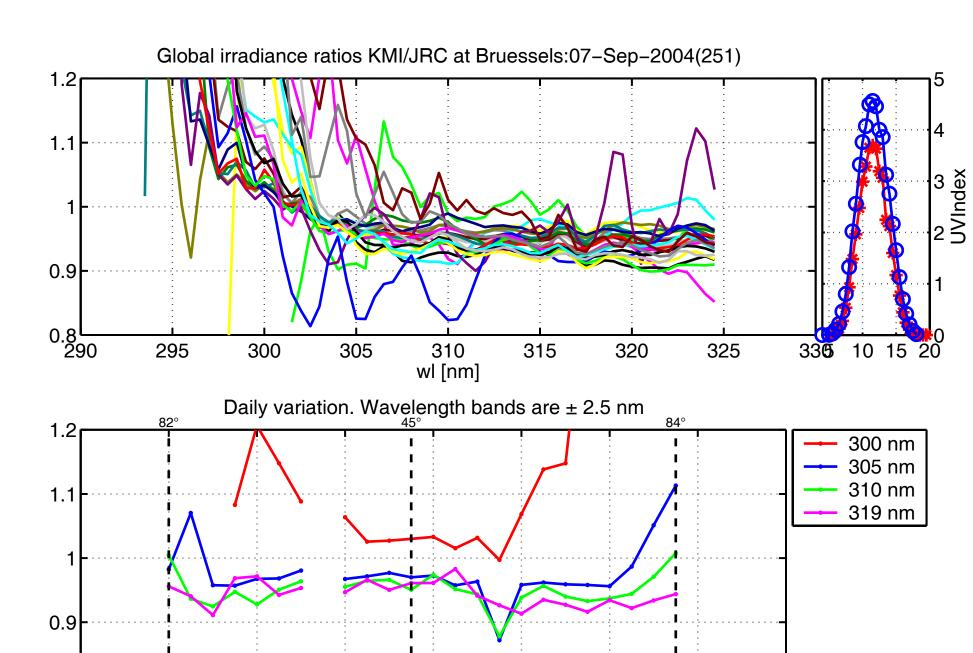


RMI – Bruessels September 6–8 2004 0.1 MEAN 5/95th percentile 80.0 0.06 SHICRivm wavelength shift [nm] 0.04 0.02 -0.02 -0.04-0.06-0.08-0.1- 305 310 325 330 3 Wavelength [nm] 315 345 350 320 335 340





TIME [UT](SZA)



10(50)

8(64)

12(45)

TIME [UT](SZA)

16(70)

14(54)

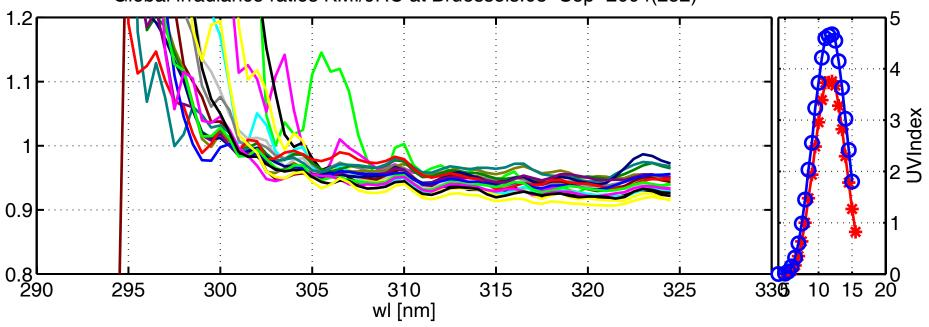
18(88)

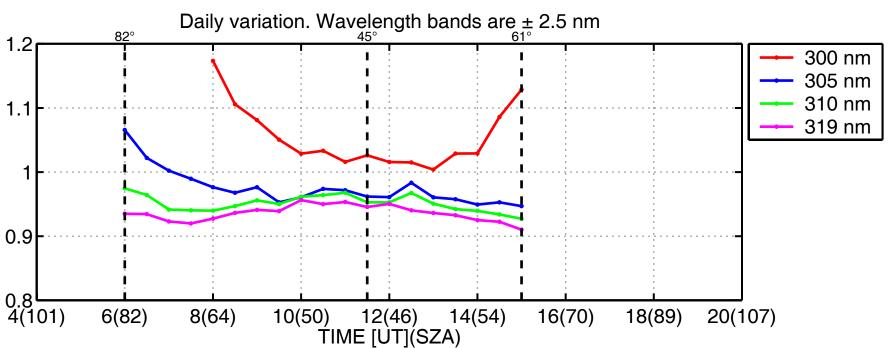
20(106)

0.8 4(101)

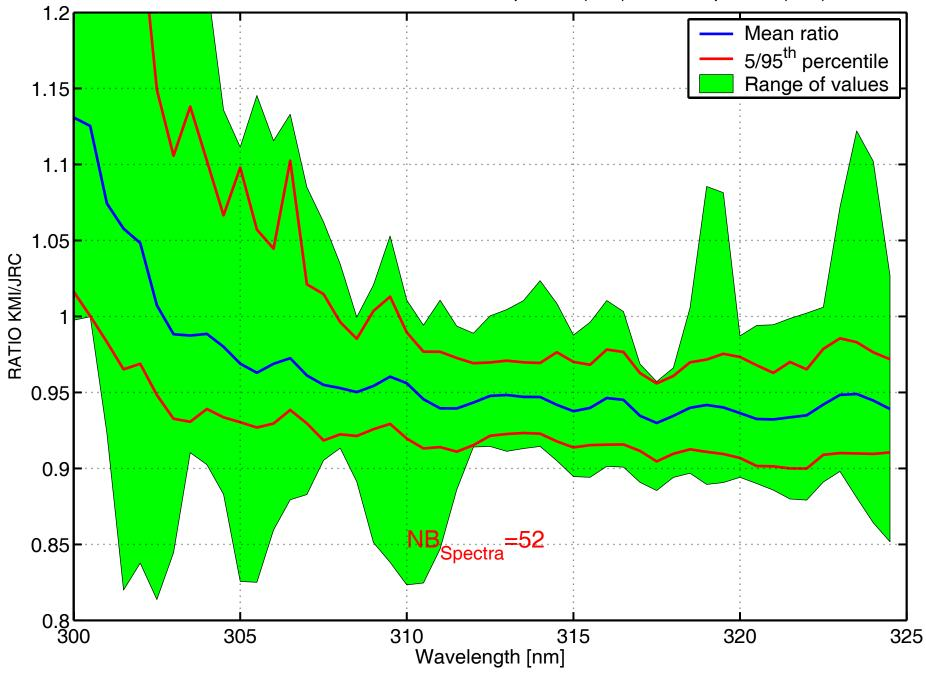
6(82)







Mean ratio KMI/JRC at Bruessels:06-Sep-2004(250) to 08-Sep-2004(252)



KMI – Bruessels September 6–8 2004 0.1 MEAN 5/95th percentile 80.0 0.06 SHICRivm wavelength shift [nm] 0.04 0.02 -0.02 -0.04 -0.06 -0.08-0.1- 305 306 310 311 Wavelength [nm] 307 309 312 313 314 315 308

